NB Private Equity Partners Investing in private companies to generate long-term growth 5 July 2022

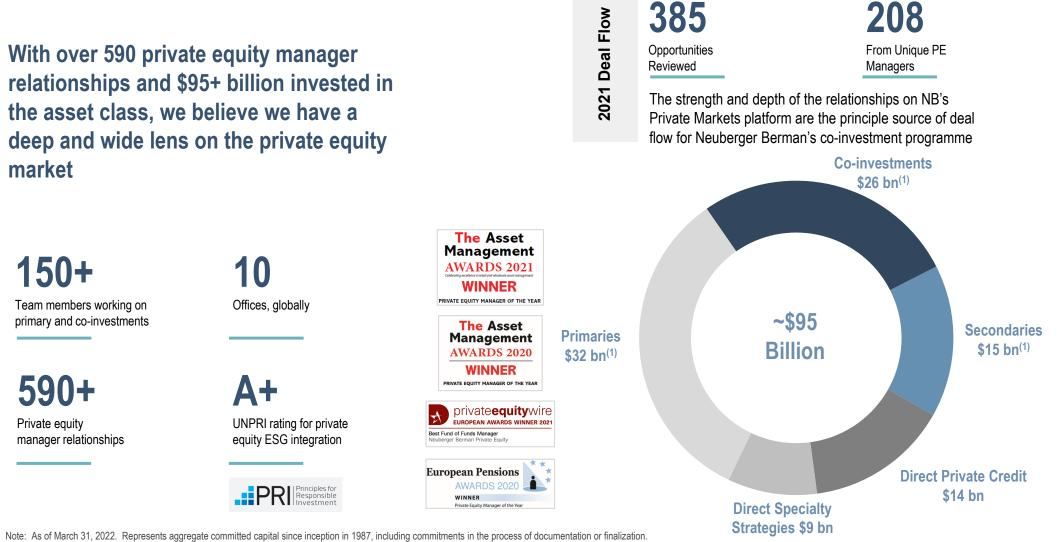
THIS PRESENTATION MAY CONTAIN FORWARD LOOKING STATEMENTS

THIS PRESENTATION HAS BEEN CREATED WITH THE BEST AVAILABLE INFORMATION AT THIS TIME. INFORMATION FLOW IN THE PRIVATE EQUITY ASSET CLASS OFTEN LAGS FOR SEVERAL MONTHS. THE PRESENTATION MAY CONTAIN FORWARD LOOKING STATEMENTS, PROJECTIONS AND PRO FORMA INFORMATION BASED UPON THAT AVAILABLE INFORMATION. THERE CAN BE NO ASSURANCE THAT THOSE STATEMENTS, PROJECTIONS AND PRO FORMA NUMBERS WILL BE CORRECT; ALL OF THEM ARE SUBJECT TO CHANGE AS THE UNDERLYING INFORMATION DEVELOPS.

THE INFORMATION IN THIS PRESENTATION IS BASED ON 31 MAY 2022, UNLESS OTHERWISE NOTED.

Neuberger Berman – An Industry Leader with an Integrated Platform and Attractive Market Position

Over 30 years as a private markets investor with a unique position in the private market ecosystem



1. Includes estimated allocations of dry powder for diversified portfolios consisting of primaries, secondaries, and co-investments. Therefore, amounts may vary depending on how mandates are invested over time

2. Please refer to the Awards Disclosures at the end of this presentation.

NBPE – Investing in Private Companies to Generate Long-term Growth

Direct investments in private equity owned companies

Investing globally, with a focus on the US, the largest and deepest PE market

Benefits of NBPE's co-

investment

model

Investing alongside toptier PE managers in their core areas of expertise

Leveraging the strength of Neuberger Berman's platform, relationships, deal flow and expertise to access the most attractive investment opportunities available

A highly selective and responsible investment approach

Focusing on sectors and companies that benefit from long term structural growth trends, such as changing consumer patterns, demographic shifts or less cyclical industries

Underpinned by a strong focus on responsible investment, with ESG considerations fully integrated into the investment process

Diversified across sectors, underlying private equity managers and company size

Focused on the best opportunities – control the investment decision

Dynamic – can respond to market conditions

ESG Due Diligence – both manager and company-level assessment

Fee efficient – single layer of fees¹

Note: See endnote 1 for information on uplift and multiple calculation; data as of 31 May 2022.

1. Approximately 97% of the direct investment portfolio (measured on 31 May 2022 fair value) is on a no management fee, no carry basis to underlying third-party GPs. Key Information Document is available on NBPE's website.

20.7% Gross IRR on direct equity investments (5 years)

41.8%

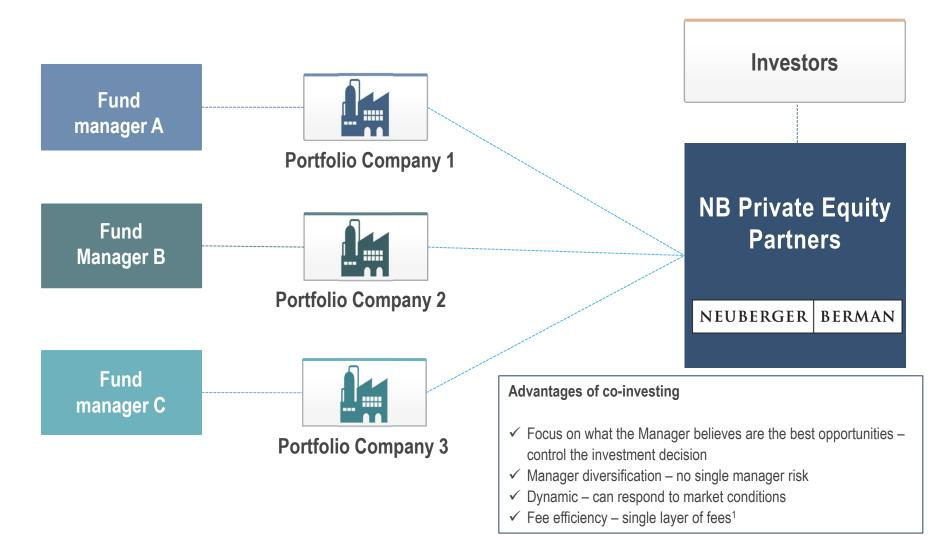
Average uplift on IPOs/realisations (5 years)

2.7x Multiple of cost on realisations (5 years)

NEUBERGER BERMAN

NBPE's Co-investment Approach

Co-investments provide direct private equity exposure into a target company alongside a Private Equity Fund

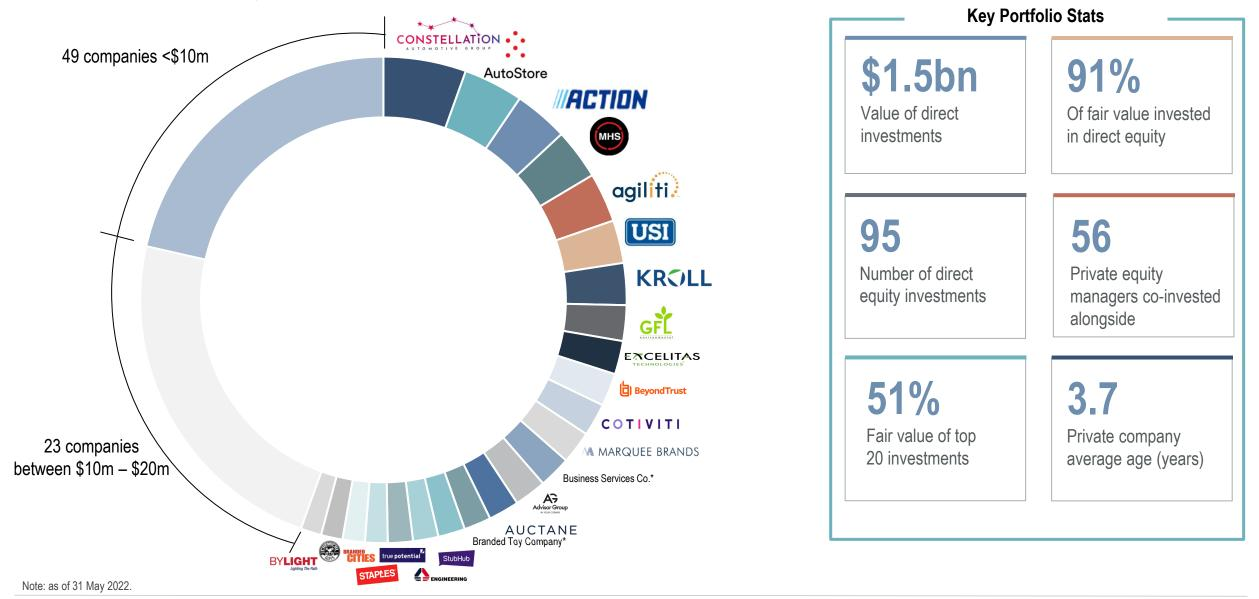


1. Approximately 97% of the direct investment portfolio (measured on 31 May 2022 fair value) is on a no management fee, no carry basis to underlying third-party GPs. Key Information Document is available on NBPE's website.

NEUBERGER BERMAN

A Well-Diversified Portfolio

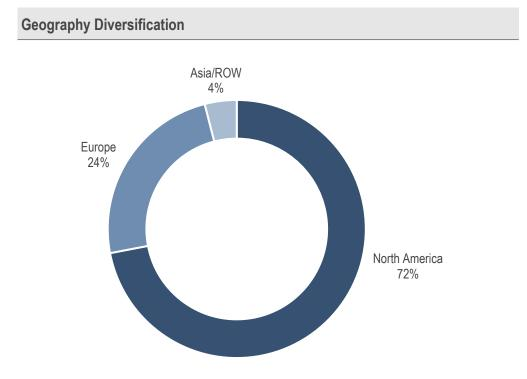
A diversified and carefully constructed portfolio



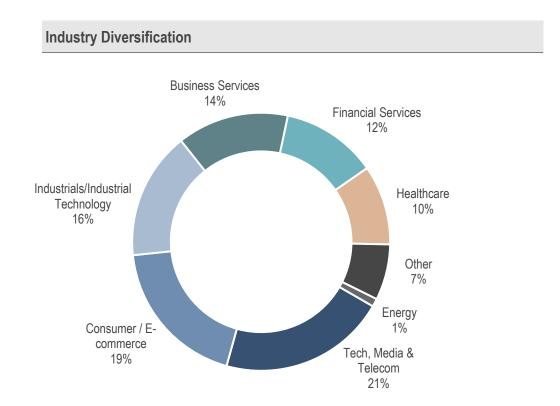
NEUBERGER BERMAN

Portfolio Diversification

Investing in buyout investments, with a weighting to the US



- The U.S. is the largest and deepest private equity market
- Meaningful exposure to Europe and other parts of the World



- A focus on resilient sectors and those expected to benefit from long term structural growth trends
- Companies backed by high quality private equity managers
- Multiple value creation levers; benefiting from skills and value creation initiatives of lead private equity managers to drive value

Note: As of 31 May 2022. Numbers may not sum due to rounding. Please see endnote two for information on diversification calculations.

Key Investment Themes

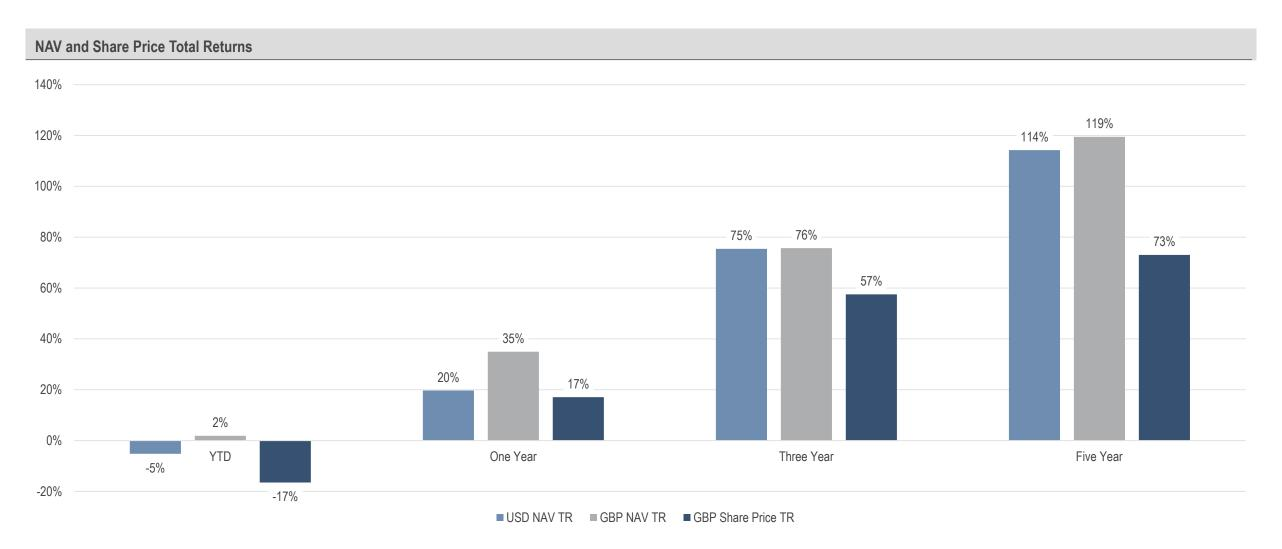
NBPE's portfolio has been constructed around key investment themes, underpinned by the active ownership of high quality private equity managers



Note: as of 31 May 2022 It should not be assumed that an investment in the case studies listed was or will be profitable. The information supplied about the investment is intended to show investment process and not performance. Representative transactions to highlight themes and not intended to be a comprehensive analysis of all investments and strategies. Represents top 30 investments, three of which do not fit in the categories above (4% of value). Please see the Schedule of Investments for a list of all investments. *Undisclosed due to confidentiality provisions.

NBPE Returns

Attractive NAV and share price total returns over over one, three and five years

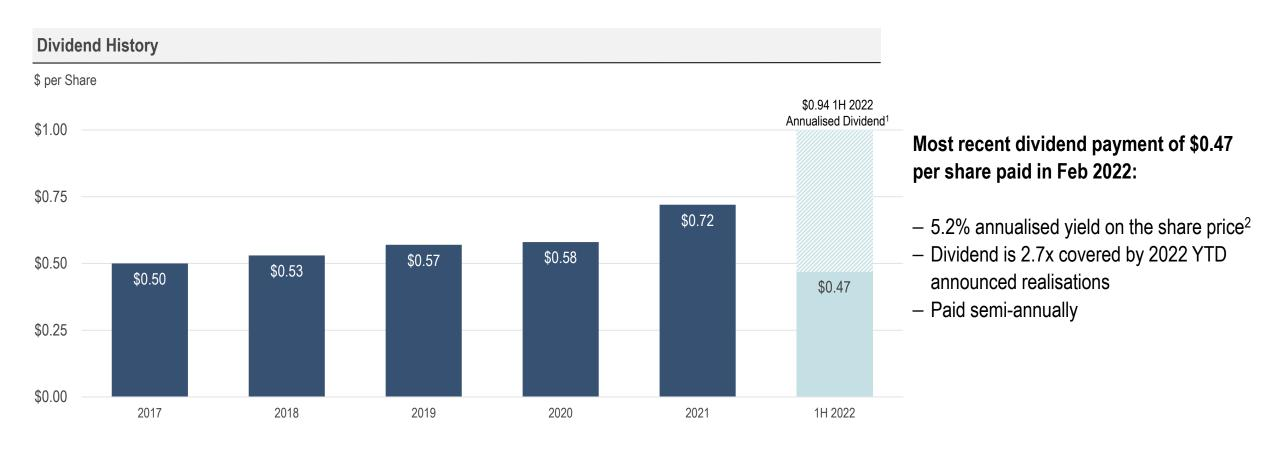


Note: NBPE data as of 31 May 2022 based on the monthly NAV estimate; numbers may not sum due to rounding. All performance figures assume re-investment of dividends at NAV or closing share price on the ex-dividend date and reflect cumulative returns over the relevant time periods shown and are not annualised returns; share price return data based on the London Stock Exchange price.

NEUBERGER BERMAN 9

Dividend Policy of Paying 3.0% of NAV to Shareholders

Based on the 2022 run-rate dividend of \$0.94, NBPE has increased its dividend by 31% compared with 2021. Dividends are paid semi-annually



Note: As of 31 May 2022. 1. NBPE's dividend policy is to pay an annualised 3.0% yield on NAV. 2. As of 29 June 2022.

Concluding Thoughts

Attractive historic long term performance and differentiated strategy

Differentiated strategy	Selective: co-investing with leading private equity managers, focusing on attractive opportunities with expected ability to perform across diverse economic conditions Dynamic: control investment pacing and capital position Fee efficiency: single layer of fees on the vast majority of co-investments						
Long term outperformance	Direct equity portfolio: >90% of the portfolio and the driver of strong historic returns Performance: NAV TR has outperformed MSCI World Index over one, three and five years						
Well positioned	Portfolio : Well diversified portfolio built around key investment themes Strong balance sheet: 107% investment level, \$368m available liquidity Investment capacity: well placed to take advantage of new investment opportunities						

Note: as of 31 May 2022. For illustrative purposes only. There is no guarantee that these specific opportunities will be acquired, nor that the opportunities that may eventually be sourced will have similar characteristics to the opportunities described herein. Past performance is no guarantee of future results.

NEUBERGER BERMAN 11

Supplementary Information

Manager At a Glance

Industry leading private equity platform, with over 30 years as a private markets investor

150+

Team members working on primaries and co-investments

24 Years of average experience among Senior Leadership Team¹

10 Offices Globally New York, London, Tokyo, Hong Kong, Dallas, Boston, Milan, Zurich, Singapore and Shanghai

400+ Direct Equity &
Credit Investments (active)²
6,245 Underlying portfolio companies (active)³

590+

Fund commitments (active)²

260+ LPAC seats⁴ ~\$24 Billion

Capital committed over the last 3 years across primaries, co-investments & secondaries⁵

As of June 2022. Source: NB Alternatives Advisers LLC.

1. Senior Leadership Team reflects the Managing Directors on the PIPCO Senior Team.

2. As of September 30, 2021.

3. Represents active portfolio companies for PIPCO and Secondaries through September 30, 2021.

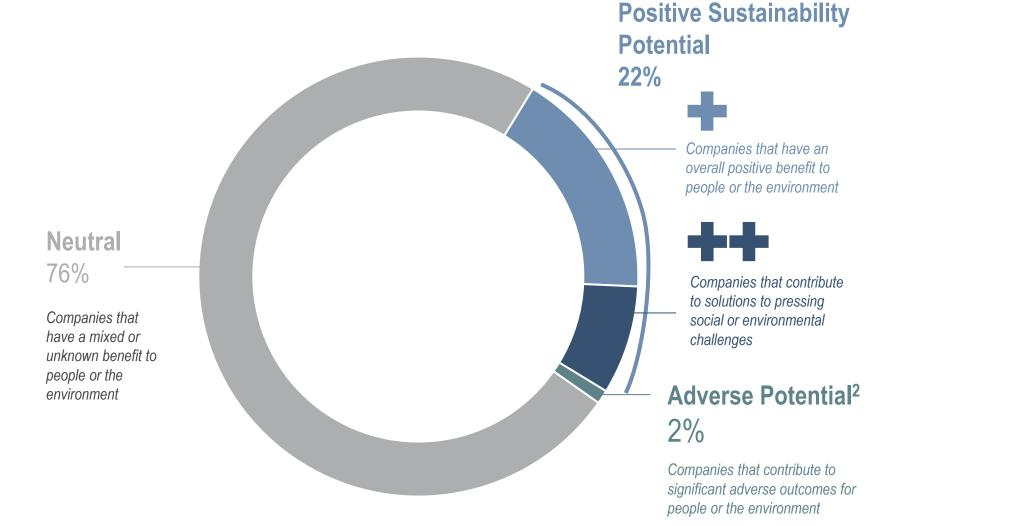
4. Includes Limited Partner Advisory Committee seats and observer seats for PIPCO and Secondaries since inception as of March 31, 2022.

5. Represents opportunities reviewed, made and committed to across primaries, co-investments and secondaries by NB Alternatives from 2Q 2019 - 1Q 2022 for PIPCO and Secondaries

NEUBERGER BERMAN 13

NBPE Portfolio Through A Sustainability Lens

22% of the portfolio¹ is deemed to have an overall positive sustainability potential or have an overall positive benefit to people or the environment



Note: As of 31 May 2022.

- 1. Amounts may not add up to 100% due to rounding. Based on direct investment portfolio fair value as of 31 May 2022; analysis excludes third-party funds (which are past their investment period but which may call capital for reserves or follow-ons) and funds that are not deemed ESG integrated by the Manager. In aggregate these exclusions represent approximately 3% of fair value.
- 2. Adverse potential reflects investments made prior to NBPE adopting its Responsible & Sustainable Investment Policy in 2020.

NEUBERGER BERMAN 14

Schedule of Investments

										(
Company / Investment Name	Asset Class	Investment Date	Lead Sponsor	Fair Value % of NBPE NAV	Company / Investment Name	Asset Class	Investment Date	Lead Sponsor	Fair Value %	of NBPE NAV
Constellation Automotive	Mid-cap Buyout	Nov-19	TDR Capital	81.0 6%	Wind River Environmental	Mid-cap Buyout	Apr-17	Gryphon Investors	9.3	1%
AutoStore (OB.AUTO)	Mid-cap Buyout	Jul-19	THL	58.6 4%	Concord Bio	Growth / Venture	Jun-16	Quadria Capital	9.1	1%
Action	Large-cap Buyout	Jan-20	3i	53.0 4%	Xplor Technologies	Mid-cap Buyout	Jun-18	FTVCapital	9.1	1%
Material Handling Systems		Apr-17	THL	49.5 4%	Plaskolite	Mid-cap Buyout	Dec-18	Pritzker Private Capital	8.7	1%
	Mid-cap Buyout	· ·			Basis Technologies	Growth / Venture	Jun-15	FTVCapital	8.4	1%
Agiliti (NYSE: AGTI)	Large-cap Buyout	Jan-19	THL	48.3 3%	Verifone	Large-cap Buyout	Aug-18	Francisco Partners	7.7	1%
NB Aternatives Credit Opportunities Program	Income Investment	Sep-16	Neuberger Berman	43.1 3%	Saguaro	Mid-cap Buyout	Jul-13	Pine Brook	7.4	1%
USI	Large-cap Buyout	Jun-17	KKR	42.0 3%	Healthcare Services Company	Large-cap Buyout	Feb-18	Not Disclosed	6.5	0%
Kroll	Large-cap Buyout	Mar-20	Further Global / Stone Point	41.0 3%	ProAmpac	Mid-cap Buyout	Dec-20	Pritzker Private Capital	6.4	0%
NB Specialty Finance Program	Income Investment	Oct-18	Neuberger Berman	35.6 3%	SafeFleet	Mid-cap Buyout	May-18	Oak Hill Capital Partners	6.4	0%
GFL (NYSE: GFL)	Large-cap Buyout	Jul-18	BC Partners	34.9 3%	Edelman	Large-cap Buyout	Aug-18	Hellman & Friedman	6.4	0%
Excelitas	Mid-cap Buyout	Nov-17	AEA Investors	32.7 2%	Healthcare Company - In-home Devices	Mid-cap Buyout	Jun-18	Not Disclosed	6.2	0%
BeyondTrust	Mid-cap Buyout	Jun-18	Francisco Partners	32.2 2%	Vitru (NASDAQ: VTRU)	Mid-cap Buyout	Jun-18	Vinci Partners	6.1	0%
Cotiviti	Income Investment	Aug-18	Veritas Capital	32.1 2%	Syniti	Mid-cap Buyout	Dec-17	Bridge Growth Partners	6.0	0%
					Carestream	Income Investment	Apr-16	CD&R	5.7	0%
Marquee Brands	Special Situations	Dec-14	Neuberger Berman	32.0 2%	Milani	Mid-cap Buyout	Jun-18	Gryphon Investors	5.6	0%
Business Services Company*	Large-cap Buyout	Oct-17	Not Disclosed	31.4 2%	Destination Restaurants	Mid-cap Buyout	Nov-19	L. Catterton	5.6	0%
Advisor Group	Mid-cap Buyout	Jul-19	Reverence Capital	31.4 2%	CrownRock Minerals	Mid-cap Buyout	Aug-18	Lime Rock Partners	5.1	0%
Auctane	Large-cap Buyout	Oct-21	Thoma Bravo	30.0 2%	Snagajob	Growth / Venture	Jun-16	NewSpring Capital	5.0	0%
Branded Toy Company*	Mid-cap Buyout	Jul-17	Not Disclosed	26.5 2%	Brightview (NYSE: BV)	Large-cap Buyout	Dec-13	KKR	4.9	0%
Stubhub	Large-cap Buyout	Feb-20	Neuberger Berman	26.4 2%	Husky Injection Molding	Mid-cap Buyout	Sep-18	Platinum Equity	4.9	0%
Engineering	Mid-cap Buyout	Jul-20	NB Renaissance / Bain Capital	24.8 2%	Looking Glass	Growth / Venture	Feb-15	Alsop Louie Partners	4.9	0%
True Potential	Mid-cap Buyout	Jan-22	Cinven	24.5 2%	BK China	Mid-cap Buyout	Nov-18	Cartesian Capital Group	4.8	0%
				224.3 2%	Mills Fleet Farms	Large-cap Buyout	Feb-16	KKR	4.3	0%
Staples	Large-cap Buyout	Sep-17	Sycamore Partners		IronSource (NYSE: IS)	Special Situations	Jun-21	Thoma Bravo	4.3	0%
Branded Cities Network	Mid-cap Buyout	Nov-17	Shamrock Capital	21.8 2%	SolarWinds (NYSE: SWI)	Large-cap Buyout	Feb-16	Thoma Bravo	4.0	0%
Chemical Guys	Large-cap Buyout	Sep-21	AEA Investors	21.1 2%	Inflection Energy	Mid-cap Buyout	Oct-14	Chambers Energy	3.8	0%
Bylight	Mid-cap Buyout	Aug-17	Sagewind Partners	20.4 1%	Rino Mastrotto Group	Mid-cap Buyout	Apr-20	NB Renaissance	3.7	0%
Solenis	Mid-cap Buyout	Sep-21	Platinum Equity	19.8 1%	Catalyst Fund III	Special Situations Funds	Mar-11	Catalyst Capital Group	3.7	0%
Accedian	Growth / Venture	Apr-17	Bridge Growth Partners	18.5 1%	Vertiv (NYSE: VRT)	Special Situations	Nov-16	Platinum Equity	3.4	0%
Telxius	Large-cap Buyout	Oct-17	KKR	18.2 1%	N-Able (NYSE: NABL)	Large-cap Buyout	Jul-21	T homa Bravo	3.4	0%
Addison Group	Mid-cap Buyout	Dec-21	Trilantic Capital Partners	18.1 1%	DBAG Expansion Capital Fund	Growth / Venture Funds	Jan-12	Deutsche Beteiligungs AG	3.0	0%
Petsmart / Chewy (NYSE: CHWY)	Large-cap Buyout	Jun-15	BC Partners	17.5 1%	CSC Service Works	Mid-cap Buyout	Mar-15	Pamplona Capital	2.9	0%
Peraton	0 1 7	May-21	Veritas Capital	17.5 1%	Undisclosed Financial Services Company*	Large-cap Buyout	May-21	Not Disclosed	2.4	0%
	Large-cap Buyout	,	•		Uber (NYSE: UBER)	Growth / Venture	Jul-18	TPG	2.3	0%
Renaissance Learning	Mid-cap Buyout	Jun-18	Francisco Partners	16.8 1%	Hydro	Mid-cap Buyout	Apr-20	NB Renaissance	2.3	0%
FVHospital	Mid-cap Buyout	Jun-17	Quadria Capital	15.7 1%	Corona Industrials	Mid-cap Buyout	Jun-14	Victoria Capital Partners	2.3	0%
Qpark	Large-cap Buyout	Oct-17	KKR	15.7 1%	SICIT	Mid-cap Buyout	Jan-22	NB Renaissance	2.3	0%
Viant	Mid-cap Buyout	Jun-18	JLL Partners	15.6 1%	Syniverse Technologies	Large-cap Buyout	Feb-11	Carlyle Group	2.1	0%
Monroe Engingeering	Mid-cap Buyout	Dec-21	AEA Investors	15.2 1%	Boa Vista (BVMF: BOAS3)	Mid-cap Buyout	Nov-12	TMG Capital	2.0	0%
Nextlevel	Mid-cap Buyout	Aug-18	Blue Point Capital	15.2 1%	Fiserv (NYSE: FISV) Aster / DM Healthcare (NSEI: ASTERDM)	Large-cap Buyout	Sep-07 Jun-14	KKR Olympus Capital Asia	1.9	0%
Solace Systems	Growth / Venture	Apr-16	Bridge Growth Partners	15.1 1%	West Marine	Mid-cap Buyout Mid-cap Buyout	Sep-17	Monomoy Capital	1.9	0%
Leaseplan	Mid-cap Buyout	Apr-16	TDR Capital	15.0 1%	NG Capital Partners I , L.P.	Growth / Venture Funds	May-11	NG Capital Partners	1.9	0%
Tendam		Oct-17	PAL	13.1 1%	Kyobo Life Insurance Co.	Mid-cap Buyout	Dec-07	Corsair Capital Partners	1.6	0%
	Large-cap Buyout					Mid-cap Buyout	Feb-17		1.5	0%
Holley (NYSE: HLLY)	Mid-cap Buyout	Oct-18	Sentinel Capital	12.9 1%	Omega Bertram Growth Capital I	Growth / Venture Funds	Sep-07	AEA Investors Bertram Capital	1.5	0%
CH Guenther	Mid-cap Buyout	May-18	Pritzker Private Capital	12.4 1%	Stratus Technologies	Mid-cap Buyout	Apr-14	Siris Capital	1.4	0%
Real Page	Large-cap Buyout	Apr-21	Thoma Bravo	12.2 1%	Innovacare	Mid-cap Buyout	Apr-14 Apr-20	Summit Partners	1.4	0%
Lasko Products	Special Situations	Nov-16	Comvest Partners	11.5 1%	Taylor Precision Products	Mid-cap Buyout Mid-cap Buyout	Jul-12	Centre Partners	1.4	0%
Italian Mid-Market Buyout Portfolio	Mid-cap Buyout	Jun-18	NB Renaissance	11.3 1%	Into University Partnerships	Mid-cap Buyout	Apr-13	Leeds Equity Partners	1.4	0%
Exact	Mid-cap Buyout	Aug-19	KKR	11.2 1%	Catalina - Equity	Special Situations	Mar-19	Neuberger Berman	0.6	0%
Digital River (Equity)	Mid-cap Buyout	Feb-15	Siris Capital	11.2 1%	Progenity (NASDAQ: PROG)	Special Situations	Jun-13	0	0.5	0%
ZPG		Jul-18	Silver Lake Partners	11.2 1%	Progenity (NASDAQ: PROG) Bertram Growth Capital II	Growth / Venture Funds	Jun-13 Sep-10	Neuberger Berman Bertram Capital	0.5	0%
	Large-cap Buyout					Growin/ venture runds	Seb-10	Deriram Capital	(6.4)	0%
Hub	Large-cap Buyout	Mar-19	Altas Partners	10.0 1%	Other Direct Equity Investments				(6.4)	
MHS	Mid-cap Buyout	Mar-17	Harvest Partners	9.4 1%	Other Debt Investments Other Fund Investments				0.2	
					Total Portfolio				1,473.1	
Note: as of 31 May 2022.										

NEUBERGER BERMAN

Appendix and Endnotes

Sustainability Potential of Investments: Companies may have a range of effects on employees, the community, and the environment through their operations and products and services. The Manager believes that companies that exhibit leadership in managing material environmental, social, and governance considerations, are also often more resilient, competitively positioned, and exhibit lower risk profiles. Furthermore, companies that contribute positively to solutions addressing sustainability challenges are by their nature, essential. These business models may benefit from macroeconomic and demographic trends while also contributing meaningfully to addressing global social and environmental challenges, such as outlined by the United Nations Sustainable Development Goals ("UN SDGs"). Sustainable companies, by their nature, seek to manage risks, not only related to adverse social outcomes, but also ones that might harm their license to operate.

The Investment Manager defines sustainability potential as:

- Adverse sustainability potential as companies whose operations or products/services contribute to significant adverse outcomes for people or the environment, such as outlined by the United Nations Global Compact ("UNGC"), UNITED National Enterprises ("OECD Global Compact"), UNITED National Enterprises ("UNGC"), UNITED Natinal Enterprises ("UNGC"), UNITED National Enterprises ("UNGC"
- Positive sustainability potential as companies that have an overall positive benefit to people or the environment, such as outlined by the UNGC, UNGP, OECD Guidelines for Multinational Enterprises;
- Significantly positive sustainability potential as companies whose products or services offer solutions to long-term sustainability challenges such as outlined by the UN SDGs.

The Investment Manager strives to identify and invest in companies that are deemed to have positive sustainability potential while avoiding exposure to companies that have known ESG-related controversies or business models deemed to have adverse sustainability potential as defined by the Exclusions outlined herein.

Awards Disclosures

The Asset Management Awards are designed to recognize outstanding achievement in the UK/European institutional and retail asset management spaces. The Asset Management Awards' judging is undertaken by a group of judges with expertise across the UK/European institutional and retail asset management spaces. The Asset Management Awards' judging is undertaken by a group of judges with expertise across the UK/European institutional and retail asset management spaces. Each judge reviews submitted entry material and then scores the entries out of a total of score of 10 providing their reasoning as to why they have submitted that score. Two judges analyze each category and the firm with the highest overall score wins that category. Votes are verified by Insurance Asset Management's editorial team. The award does not constitute an investment recommendation. NB Private Equity did not pay a fee to participate. Awards and ratings referenced do not reflect the experiences of any Neuberger Berman client and readers should not view such information as representative of any particular client's experience or assume that they will have a similar investment experience as any previous or existing client. Awards and ratings are not indicative of the past or future performance of any Neuberger Berman product or service.

European Pensions, a leading publication for pension funds across Europe, launched these awards to give recognition to and honor the investment firms, consultancies and pension providers across Europe that have set the professional standards in order to best service European pension funds over the past year. Judging is undertaken by a group of judges with expertise across the European pension fund space. Each judge reviews submitted entry material and then scores the entries out of a total of score of 10 providing their reasoning as to why they have submitted that score. Two judges analyze each category and the firm with the highest overall score wins that category. Votes are verified by the European Pensions' editorial team. The award does not constitute an investment recommendation. NB Private Equity did not pay a fee to participate. Awards and ratings referenced do not reflect the experiences of any Neuberger Berman client and readers should not view such information as representative of any particular client's experience or assume that they will have a similar investment experience as any previous or existing client. Awards and ratings are not indicative of the past or future performance of any Neuberger Berman product or service.

Private Equity Wire, a specialist industry publication in Europe launched these awards to showcase excellence among industry participants. The publication partnered with Bloomberg to create a clearly defined methodology for selecting the award winners. Shortlists were created by Bloomberg from a fund manager universe including all funds managed by European-domiciled GPs with a minimum fund size of \$100 million. Asset band grouping thresholds were based on individual fund sizes – not overall GP assets under management in a category. Funds were grouped according to category and vintages from 2013 to 2018 and ranked on the basis of their net IRR. GPs with more than one fund ranked among the top performers across multiple vintages within any category were shortlisted. Winners from each category were then decided by majority vote from the publication's readers. The award does not constitute an investment recommendation. NB Private Equity did not pay a fee to participate. Awards and ratings referenced do not reflect the experiences of any Neuberger Berman client and readers should not view such information as representative of any particular client's experience or assume that they will have a similar investment experience as any previous or existing client. Awards and ratings are not indicative of the past or future performance of any Neuberger Berman product or service.

Endnotes

- As of 31 May 2022. Uplift analysis includes 16 IPOs and 28 full direct equity investment exits over the trailing five years. For investments which completed an IPO, the value is based on the closing share price on the IPO date; however NBPE remains subject to customary IPO lockup restrictions. Returns are presented on a "gross" basis (i.e. they do not reflect the management fees, carried interest, transaction costs and other expenses that may be paid by investors, which may be significant and will lower returns). Past performance is not a guarantee of future returns. Multiple calculation includes full exits only. Excludes partial exits, recapitalisations and IPOs until the stock is fully exited. Year represents the year of final exit. Exit year for public companies determined by the date of the final cash flow. Proceeds include funds that are currently in escrow, but are expected to be received.
 The diversification on analysis by geography and industry is based on the fair value of underlying direct/co-investments and fund investments. Accordingly, the actual diversification of the Company's investment portfolio and the diversification of the Company's investment portfolio on an ongoing basis may vary from the follower for the diversification of the Company's investment portfolio on an ongoing basis may vary from the follower for the final cash flow.
- the foregoing information.

Disclaimers

Legal Disclaimer

BY ACCEPTING AND READING THIS DOCUMENT AND/OR ATTENDING THE PRESENTATION TO WHICH THIS DOCUMENT RELATES YOU WILL BE DEEMED TO HAVE REPRESENTED, WARRANTED AND UNDERTAKEN FOR THE BENEFIT OF NBPE, THE INVESTMENT MANAGER, NEUBERGER BERMAN AND OTHERS THAT (A) YOU ARE OUTSIDE OF THE UNITED STATES AND ARE AN "INVESTMENT PROFESSIONAL" (AS DEFINED ABOVE), (B) YOU HAVE READ AND AGREE TO COMPLY WITH THE CONTENTS OF THIS NOTICE, YOU WILL KEEP THE INFORMATION IN THE INVESTOR MATERIALS AND DELIVERED DURING ANY PRESENTATION OR CONTAINTED IN ANY ACCOMPANYING DOCUMENT AND ALL INFORMATION ABOUT NEUBERGER BERMAN CONFIDENTIAL, AND WILL NOT REPRODUCE OR DISTRIBUTE, IN WHOLE OR IN PART, (DIRECTLY OR INDIRECTLY) ANY SUCH INFORMATION, UNTIL SUCH INFORMATION HAS BEEN MADE PUBLICLY AVAILABLE AND TAKE ALL REASONABLE STEPS TO PRESERVE SUCH CONFIDENTIALITY, AND (C) YOU ARE PERMITTED, IN ACCORDANCE WITH APPLICABLE LAWS, TO RECEIVE SUCH INFORMATION. ALL INVESTMENTS ARE SUBJECT TO RISK. PAST PERFORMANCE IS NOT INDICATIVE OF, OR A GUARANTEE OF, FUTURE PERFORMANCE. PROSPECTIVE INVESTORS ARE ADVISED TO SEEK EXPERT LEGAL, FINANCIAL, TAX AND OTHER PROFESSIONAL ADVICE BEFORE MAKING ANY INVESTMENT DECISION. THE VALUE OF INVESTMENTS MAY FLUCTUATE. RESULTS ACHIEVED IN THE PAST NOT INDICATIVE OF, OR A GUARANTEE OF, FUTURE RESULTS. ANY OF OUR OPINIONS EXPRESSED HEREIN ARE OUR CURRENT OPINIONS ONLY AND MAY BE SUBJECT TO CHANGE. STATEMENTS MADE HEREIN ARE AS OF THE DATE OF THIS DOCUMENT AND SHOULD NOT BE RELIED UPON AS OF ANY SUBSEQUENT DATE. PAST PERFORMANCE IS NOT INDICATIVE OF, OR A GUARANTEE OF, FUTURE PERFORMANCE.

THIS DOCUMENT IS ISSUED BY NBPE WHOSE REGISTERED ADDRESS IS AT P.O. BOX 226, FLOOR 2 TRAFALGAR COURT, LES BANQUES ST PETER PORT, GUERNSEY GY1 4LY.

Legal Disclaimer

THIS DOCUMENT, ANY PRESENTATION MADE IN CONJUNCTION WITH THIS DOCUMENT AND ANY ACCOMPANYING MATERIALS (THE "INVESTOR MATERIALS") ARE STRICTLY CONFIDENTIAL AND MAY NOT BE COPIED, DISTRIBUTED, PUBLISHED OR REPRODUCED IN WHOLE OR IN PART, OR DISCLOSED OR DISTRIBUTED BY RECIPIENTS TO ANY OTHER PERSON. ANY RECIPIENT OF THE INVESTOR MATERIALS AGREES TO KEEP PERMANENTLY CONFIDENTIAL ALL INFORMATION THEREIN NOT ALREADY IN THE PUBLIC DOMAIN.

The Investor Materials are not for release, publication or distribution (directly) in or into the United States, Canada, Australia, Japan, the Republic of South Africa or to any "US person" as defined in Regulation S under the United States Securities for sale anywhere in the world, including in or into the United States, Canada, Australia Japan or the Republic of South Africa. No recipient may distribute, or make available, the Investor Materials (directly or indirectly) to any other person. Recipients of the Investor Materials should inform themselves about and observe any applicable legal requirements in their jurisdictions. In particular, the distribution of the Investor Materials may in certain jurisdictions be restricted by law. Accordingly, recipients represent that they are able to receive the Investor Materials without contravention of any applicable legal or regulatory restrictions in the jurisdiction in which they reside or conduct business.

The Investor Materials have been prepared by NB Private Equity Partners Limited ("NBPE") and NB Alternatives Advisors LLC (the "Investment Manager"). No member of the Neuberger Berman Group nor any of their respective directors, officers, employees, advisors, representatives, or other agents makes or has been authorised to make any representation or warranties (express or implied) in relation to NBPE or as to the truth, accuracy or completeness of the Investor Materials, or any other written or oral statement provided, or any information on which the Investor Materials is based (including, without limitation, information obtained from third partiles) or any other writen or oral statement provided, or any information or projections which the Investor Materials is based (including, without limitation, information or provey, whether arising in tort, contract or otherwise, for any errors, omissions or index or otherwise, for any errors, or index or otherwise, for any errors, or index or otherwise, for any errors, or other agents makes or has been authorised to make any representations or warranties (express or implied) in relation to NBPE or as to the truth, accuracy or completeness of the Investor Materials, or any other writen or oral statement provided, or any information on which the Investor Materials or as to the reasonableness of any projections which the Investor Materials contain or or prince proves or for any errors, or inscissions or index or otherwise, for any errors, or issions or index or otherwise, including and investor Materials. Persons receiving or reviewing the Investor Materials is intended to be nor may be normal be on ormaly be normary be normal be normal be normal be normal be any profit forecast.

In particular, no representation or warranty is given as to the achievement or reasonableness of, and no reliance should be placed on any projections, targets, estimates or forecasts contained in the Investor Materials is or should be relied on as a promise or representation as to the future. The name "Neuberger Berman" is used interchangeably throughout these materials for a number of entities that are part of, or are associated with, the Neuberger Berman" is used in this notice includes all such entities.

This Investor Materials do not constitute a prospectus or offering memorandum or an offer in respect of any securities and are not intended to provide the basis for any decision in respect of NBPE or other evaluation of any securities of NBPE or any other entity and should not be considered as a recommendation that any investor should subscribe for or purchase any such securities or engage in any investment activity (as defined in the Financial Services and Markets Act 2000 ("FSMA")) in any jurisdiction nor shall they, or any part of their contents constitutes an offer to sel or investment decision whatsoever, in any jurisdiction. Neither the issue of the Investor Materials nor any part of their contents constitutes an offer to sel or invitation to purchase any securities of NBPE or any other entity or any part of their contents constitutes an offer to sel or invitation to purchase any securities of NBPE or any other entity or any persons holding securities of NBPE and no information set out in the Investor Materials or referred to in other written or oral information is intended to form the basis of any contract of sale, investment decision or any decision to purchase any securities referred to in it.

The information contained in the Investor Materials is given as at the date of its publication (unless otherwise marked) and is subject to updating, revision and amendment. No reliance may be placed for any purpose whatsoever on the information of opinions contained in the Investor Materials or on their completeness, accuracy or fairness. The contents of the Investor Materials have not been approved by any competent regulatory or supervisory authority. The Investor Materials are not intended to be complete or to constitute all of the information necessary to adequately evaluate the consequences of investing in NBPE. The contents of the Investor Materials have not been approved (in whole or any part) by any competent regulatory or supervisory authority.

The Investor Materials are made available for information purposes only. The Investor Materials, which are not a prospectus or listing particulars or an admission document, do not constitute or form part of any offer or invitation to sell or transfer, or to underwrite, subscribe for or acquire, any shares or other securities, and do not constitute or form any part of any solicitation of any solicitation nor shall they are or any part of them or the fact of their distribution form the basis of or be relied upon in connection with any contract therefore, and do not constitute a recommendation regarding the securities of NBPE. Neither NBPE nor Neuberger Berman gives any undertaking to provide the recipient with access to any additional information, or to update the Investor Materials or any additional information, or to correct any inaccuracies in them which may become apparent and the distribution of the Investor Materials shall not be deemed to be any form of commitment on the part of NBPE, the Investment Manager or Neuberger Berman to proceed with any transaction.

Legal Disclaimer

THE PROMOTION OF NBPE AND THE DISTRIBUTION OF THE INVESTOR MATERIALS IN THE UNITED KINGDOM IS RESTRICTED BY LAW. ACCORDINGLY, THIS COMMUNICATION IS DIRECTED ONLY AT (I) PERSONS OUTSIDE THE UNITED KINGDOM TO WHOM IT IS LAWFUL TO COMMUNICATE TO, OR (II) PERSONS HAVING PROFESSIONAL EXPERIENCE IN MATTERS RELATING TO INVESTMENTS WHO FALL WITHIN THE DEFINITION OF "INVESTMENT PROFESSIONALS" IN ARTICLE 19(5) OF THE FINANCIAL SERVICES AND MARKETS ACT 2000 (FINANCIAL PROMOTION) ORDER 2005 (AS AMENDED), OR (III) HIGH NET WORTH COMPANIES, UNINCORPORATED ASSOCIATIONS AND PARTNERSHIPS AND TRUSTEES OF HIGH VALUE TRUSTS AS DESCRIBED IN ARTICLE 49(2) OF THE FINANCIAL SERVICES AND MARKETS ACT 2000 (FINANCIAL PROMOTION) ORDER 2005 (AS AMENDED); PROVIDED THAT IN THE CASE OF PERSONS FALLING INTO CATEGORIES (III) OR (III), THE COMMUNICATION IS ONLY DIRECTED AT PERSONS WHO ARE ALSO "QUALIFIED INVESTORS" AS DEFINED IN SECTION 86 OF THE FINANCIAL SERVICES AND MARKETS ACT 2000 (EACH A "RELEVANT PERSON"). ANY INVESTMENT OR INVESTMENT PROFESSIONAL SERVICES AND MARKETS ACT 2000 (EACH A "RELEVANT PERSON"). ANY INVESTMENT OR INVESTMENT

NBPE HAS NOT BEEN, AND HAS NO INTENTION TO BE, REGISTERED UNDER THE U.S. INVESTMENT COMPANY ACT OF 1940, AS AMENDED (THE "INVESTMENT COMPANY ACT") AND INVESTORS ARE NOT AND WILL NOT BE ENTITLED TO THE BENEFITS OF THAT ACT. THE SECURITIES DESCRIBED IN THIS DOCUMENT HAVE NOT BEEN AND WILL NOT BE REGISTERED UNDER THE SECURITIES ACT OR THE LAWS OF ANY STATE OF THE UNITED STATES. CONSEQUENTLY, SUCH SECURITIES MAY NOT BE OFFERED OR SOLD IN THE UNITED STATES OR TO U.S. PERSONS (AS SUCH TERM IS DEFINED IN REGULATION S UNDER THE SECURITIES ACT) UNLESS SUCH SECURITIES ARE REGISTERED UNDER THE SECURITIES ACT OR AN EXEMPTION FROM THE REGISTRATION REQUIREMENT OF THE SECURITIES ACT IS AVAILABLE. NO PUBLIC OFFERING OF THE SECURITIES IS BEING MADE IN THE UNITED STATES.

PROSPECTIVE INVESTORS SHOULD TAKE NOTE THAT ANY SECURITIES MAY NOT BE ACQUIRED BY INVESTORS USING ASSETS OF ANY RETIREMENT PLAN OR PENSION PLAN THAT IS SUBJECT TO PART 4 OF SUBTITLE B OF TITLE I OF THE UNITED STATES EMPLOYEE RETIREMENT INCOME SECURITY ACT OF 1974, AS AMENDED ("ERISA") OR SECTION 4975 OF THE UNITED STATES INTERNAL REVENUE CODE OF 1986, AS AMENDED (THE "CODE"), ENTITIES WHOSE UNDERLYING ASSETS ARE CONSIDERED TO INCLUDE "PLAN ASSETS" OF ANY SUCH RETIREMENT PLAN OR PENSION PLAN, OR ANY GOVERNMENTAL PLAN, CHURCH PLAN, NON-U.S. PLAN OR OTHER INVESTOR SUBJECT TO ANY STATE, LOCAL, NON-U.S. OR OTHER LAWS OR REGULATIONS SIMILAR TO TITLE I OR ERISA OR SECTION 4975 OF THE CODE OF THE REGULATIONS ISSUED BY THE UNITED STATES DEPARTMENT OF LABOR SET FORTH AT 29 CFR SECTION 2510.3-101, AS MODIFIED BY SECTION 3(42) OF ERISA.

THE MERITS OR SUITABILITY OF ANY SECURITIES MUST BE INDEPENDENTLY DETERMINED BY THE RECIPIENT ON THE BASIS OF ITS OWN INVESTIGATION AND EVALUATION OF NBPE, THE INVESTMENT MANAGER, AND NEUBERGER BERMAN. ANY SUCH DETERMINATION SHOULD INVOLVE, AMONG OTHER THINGS, AN ASSESSMENT OF THE LEGAL, TAX, ACCOUNTING, REGULATORY, FINANCIAL, CREDIT AND OTHER RELATED ASPECTS OF THE SECURITIES. RECIPIENTS OF THIS DOCUMENT AND THE PRESENTATION ARE RECOMMENDED TO SEEK THEIR OWN INDEPENDENT LEGAL, TAX, FINANCIAL AND OTHER ADVICE AND SHOULD RELY SOLELY ON THEIR OWN JUDGMENT, REVIEW AND ANALYSIS IN EVALUATING NBPE, THE INVESTMENT MANAGER, AND NEUBERGER BERMAN, AND THEIR BUSINESS AND AFFAIRS.

THIS INVESTOR MATERIALS MAY CONTAIN CERTAIN FORWARD-LOOKING STATEMENTS. FORWARD-LOOKING STATEMENTS RELATE TO EXPECTATIONS, BELIEFS, PROJECTIONS, FUTURE PLANS AND STRATEGIES, ANTICIPATED EVENTS OR TRENDS AND SIMILAR EXPRESSIONS CONCERNING MATTERS THAT ARE NOT HISTORICAL FACTS. IN SOME CASES, FORWARD-LOOKING STATEMENTS CAN BE INDENTIFIED BY TERMS SUCH AS "ANTICIPATE", "EXPECT", "INTEND", "MAY", "POTENTIAL", "SHOULD", "WILL", AND "WOULD", OR THE NEGATIVE OF THOSE TERMS OR OTHER COMPARABLE TERMINOLOGY. THE FORWARD- LOOKING STATEMENTS ARE BASED ON NBPE'S AND/OR NEUBERGER BERMAN'S BELIEFS, ASSUMPTIONS OF FUTURE PERFORMANCE AND MAKET DEVOLOPMENTS, TAKING INTO ACCOUNT ALL INFORMATION CURRENTLY AVAILABLE AND ARE INTENDED ONLY TO ILLUSTRATE HYPOTHETICAL RESULTS UNDER THOSE BELIEFS, ASSUMPTIONS AND EXPECTATIONS OF FUTURE PERFORMANCE AND MAKET DEVOLOPMENTS, TAKING BUSIDES, ASSUMPTIONS AND EXPECTATIONS. THESE BELIEFS, ASSUMPTIONS, AND EXPECTATIONS OR ALL OF WHICH WILL BE SPECIFIED HEREIN), NOT ALL OF WHICH WILL BE SPECIFIED HEREIN), NOT ALL OF WHICH ARE KNOWN OR ARE WITHIN NEPE'S OF NEUBERGER BERMAN'S CONCERN, ND EXPECTATIONS CAN CHANGE AS A RESULT OF MANY POSSIBLE EVENTS OR FACTORS, NOT ALL OF WHICH ARE KNOWN OR ARE WITHIN NEPE'S OF OPERATIONS MAY VARY MATERIALLY FROM THOSE EXPRESSED IN FORWARD-LOOKING STATEMENTS. SOME OF THE FACTORS, NOT ALL OF WHICH ARE KNOWN OR ARE WITHIN NEPE'S OF OPERATIONS MAY VARY MATERIALLY FROM THOSE EXPRESSED IN FORWARD-LOOKING STATEMENTS. SOME OF THE FACTORS THAT COULD CAUSE ACTUAL RESULTS TO VARY FROM THOSE EXPRESSED IN FORWARD-LOOKING STATEMENTS, INCLUDE, BUT ARE NOT LIMITED TO: THE FACTORS DESCRIBED IN THE INVESTOR MATERIALS; THE RATE AT WHICH NEPE DEPLOYS IS CAPITAL IN INVESTMENTS AND ACHIEVES EXPECTED RATES OF RETURN; NEPE'S AND THE INVESTMENT MANAGER'S ABILITY TO EXECUTE NEPE'S INVESTMENT STRATEGY, INCLUDING THROUGH THE IDENTIFICATION OF A SUFFICIENT NUMBER OF APPROPRIATE INVESTMENTS; THE CONTINUATION OF THE INVESTMENTS; NE CONTINUED AFFILIZATION WITH NEUBERGER BERMAN OF ITS KEY INVESTMENT

BY THEIR NATURE, FORWARD-LOOKING STATEMENTS INVOLVE KNOWN AND UNKNOWN RISKS AND UNCERTAINTIES BECAUSE THEY RELATE TO EVENTS, AND DEPEND ON CIRCUMSTANCES THAT MAY OR MAY NOT OCCUR IN THE FUTURE. FORWARD-LOOKING STATEMENTS ARE NOT GUARANTEES OF FUTURE PERFORMANCE. ANY FORWARD-LOOKING STATEMENTS ARE ONLY MADE AS AT THE DATE OF THE INVESTOR MATERIALS, AND NEITHER NBPE NOR THE INVESTMENT MANAGER ASSUMES ANY OBLIGATION TO UPDATE FORWARD-LOOKING STATEMENTS ARE ONLY MADE AS AT THE DATE OF THE INVESTOR MATERIALS, AND NEITHER NBPE NOR THE INVESTMENT MANAGER ASSUMES ANY OBLIGATION TO UPDATE FORWARD-LOOKING STATEMENTS SET FORTH IN THE INVESTOR MATERIALS, AND NEITHER NBPE NOR THE INVESTMENT MANAGER ASSUMES ANY OBLIGATION TO UPDATE FORWARD-LOOKING STATEMENTS SET FORTH IN THE INVESTOR MATERIALS WHETHER AS A RESULT OF NEW INFORMATION, FUTURE EVENTS, OR OTHERWISE, EXCEPT AS REQUIRED BY LAW OR OTHER APPLICABLE REGULATION. IN LIGHT OF THESE RISKS, UNCERTAINTIES, AND ASSUMPTIONS, THE EVENTS DESCRIBED BY ANY SUCH FORWARD-LOOKING STATEMENTS BY THESE CAUTIONARY FACTORS. PLEASE KEEP THIS CAUTIONARY NOTE IN MIND WHILE CONSIDERING THE INVESTOR MATERIALS.